UTC UNISONIC TECHNOLOGIES CO., LTD

DTA113T

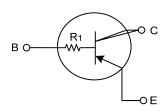
PNP SILICON TRANSISTOR

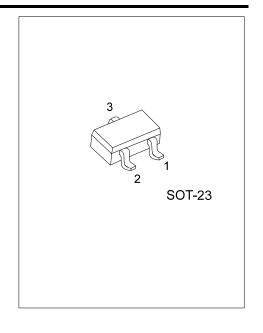
PNP DIGITAL TRANSISTOR (BUILT- IN BIAS RESISTORS)

FEATURES

- * Built-in bias resistors that implies easy ON/OFF applications.
- * The bias resistors are thin-film resistors with complete isolation to allow positive input.


EQUIVALENT CIRCUIT



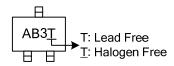


ORDERING INFORMATION

Ordering Number		Dookowa	Pin Assignment			Dooking	
Lead Free	Halogen Free	Package	1	2	3	Packing	
DTA113TL-AE3-R	DTA113TG-AE3-R	SOT-23	Е	В	С	Tape Reel	



MARKING



■ ABSOLUTE MAXIMUM RATINGS (T_A=25°C)

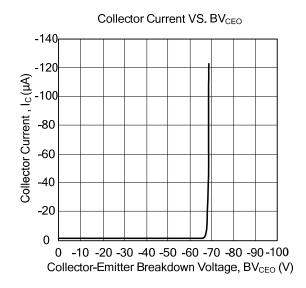
PARAMETER	SYMBOL	RATINGS	UNIT
Collector-Base Voltage	V_{CBO}	-50	V
Collector-Emitter Voltage	$V_{\sf CEO}$	-50	V
Emitter-Base Voltage	V_{EBO}	-6	V
Collector Current	Ic	-100	mA
Peak Collector Current	I _{CM}	-200	mA
Collector Power Dissipation	Pc	150	mW
Junction Temperature	T_J	150	Ŝ
Storage Temperature	T _{STG}	-55~+150	Ŝ

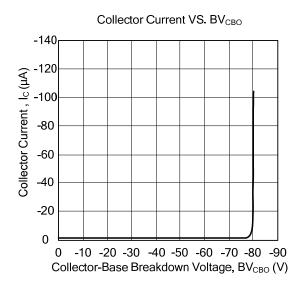
Note: Absolute maximum ratings are those values beyond which the device could be permanently damaged. Absolute maximum ratings are stress ratings only and functional device operation is not implied.

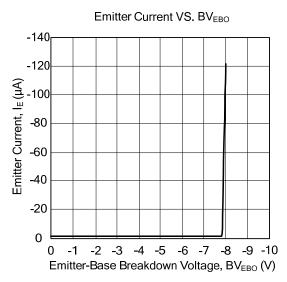
■ **ELECTRICAL CHARACTERISTICS** (T_A=25°C, unless otherwise specified)

PARAMETER	SYMBOL	TEST CONDITIONS	MIN	TYP	MAX	UNIT
Collector-Emitter Breakdown Voltage	BV _{CEO}	I _C =-100μA, R _{BE} =∞	-50			V
Collector-Emitter Saturation Voltage	V _{CE(SAT)}	I _C =-10mA, I _B =-0.5mA			-0.3	V
Collector Cut-off Current	I _{CBO}	V _{CB} =-50V, I _E =0			-0.1	μA
DC Current Gain	h _{FE}	V _{CE} =-5V, I _C =-1mA	100			
Input Resistance	R _{IN}		0.7	1.0	1.3	kΩ
Current Gain Bandwidth Product	f⊤	V _{CE} =-6V, I _E =10mA		150		MHz

■ TYPICAL CHARACTERISTICS







UTC assumes no responsibility for equipment failures that result from using products at values that exceed, even momentarily, rated values (such as maximum ratings, operating condition ranges, or other parameters) listed in products specifications of any and all UTC products described or contained herein. UTC products are not designed for use in life support appliances, devices or systems where malfunction of these products can be reasonably expected to result in personal injury. Reproduction in whole or in part is prohibited without the prior written consent of the copyright owner. The information presented in this document does not form part of any quotation or contract, is believed to be accurate and reliable and may be changed without notice.